

WARNINGS

Review the following important safety warnings to avoid bodily injury or damage to equipment during installation or operation of this device. Read ALL instructions before attempting to install or operate this device.

This device is intended for indoor use only. To prevent the risk of fire or eletrical shock, install in dry location free from damp or wet environment, or potentially damp or wet environment.

Adhere to all acceptable operating environment limitations as listed to prevent the risk of fire or electrical shock (see user specifications within User's Manual)

Risk of fire or explosion if improper battery pack is installed and attempted to operate with this device. Device is rated and approved for use with PowerTec Solutions Internation Li Ion Battery Pack ONLY. Follow User Manual instructions for proper installation and removal of battery pack.

 NO user-replaceable parts within this device. Do not remove cover for any reason.


NOTE: The reference to "NXG-Vision" within this User Manual refers to PowerTec Solutions Models PS36L-K7 (Next Generation FTTx Micro UPS) and all package accessories as listed below.

NOTE: Please verify all standard contents are accounted for upon receipt of NXG-Vision. STANDARD: (1) Power Supply/Charger; (1) Li Ion Battery Pack; (1) AC Power Cord; (1) 7-Pin Connector; (1) User's Manual;Optional: (1) Universal Wall Mount Enclosure w/ Cover.

NXG-Vision INTRODUCTION

NXG-Vision is designed and intended for use as Desktop or Wall-mount (when ordered with optional Universal)DC power supply and battery back up device for Indoor 12Vdc Optical Network Terminals (ONT). The NXG-Vision not only provides constant supply of DC power during normal operating conditions, but offers battery backup power in case of electrical power outage. NXG-Vision also provides customer facing Network Interface Reset Intelligence to provide integrated ONT reset technology designed to reduce Provider OPEX.

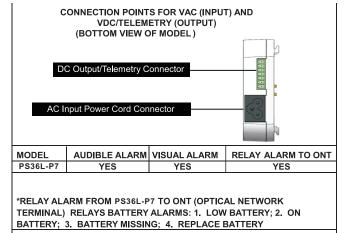
VISUAL INDICATORS AND CONTROL SWITCHES

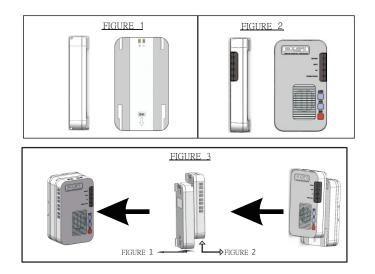


VISUAL INDICATORS				
1	Battery	Color-Red	Service or replace battery , or battery is not installed in NXG-Vision.	
2	Mute	Color-Yellow	Flashing-Audible Alarm silenced for 24hrs. Soid-Audible Alarm Silence Until manually enable.	
3	DC	Color-Green	NXG-Vision is working off Standby Power.	
4	System Status	Color- Green	NXG-Vision is Recieving AC power load to operate under normal conditions.	
CONTROL SWITCHES				
5	Alarm Silence		Disables Audible Alarm function. Press and release to disable Audible Alarm for 24 hours. Press and hold for 15 seconds to disable Audible Alarm indefinitely. Press and hold for another 15 seconds in order to re-enable Audible Alarm function.	
6	Cold Start		Allows NXG-Vision to cold start power off Battery Pack when AC line power is not present and new or replacement pack is connected, press and hold for 3 seconds.	
7	N.I.R. Reset		Allows for DC line power reset of optical Network terminal.Press and hold for 3 seconds to reset/reboot optical newwork terminal.	

VISUAL AND AUDIBLE STATUS/ALARM SIGNALS

VISUAL INDICATOR AUDIBLE INDICATOR STATE DESCRIPTION Operating under normal AC line power load and conditions, System Normal Status charges battery. Battery is connected and in good Indication On condition. AC line power failure or AC cord disconnection. NXG-DC ON Battery Indicator On Vision is being supplied with battery power. 1/2 second audible Replace Batterv Replace faulty or end of indicator every 15 Battery Indicator On life battery. min NXG-Vision is operating on AC line power only without available stanby power for outage scenario. When battery is removed from Battery Battery Missing Indicator On unit, battery indicator will illuminate after 5 sec. Battery has reached equal 1/2 second audible to or less than 30% remaining capacity on battery discharge. DC Indicator indicator 4 times per minute. Low Battery Flashes





INSTALLATION

A.Slide NXG-Vision Battery Pack (FIGURE 1) onto NXG-Vision Power Supply/ Charger (FIGURE 2) until NXG-Vision Battery Pack becomes fully flush with NXG-Vision Power Supply/Charger. You should hear a "click" when NXG-Vision Battery Pack is fully seated.

B.Connect provided AC Power Cord to AC Input Connector on bottom of NXG- Vision Power Supply/Charger.

C.Connect 3 Prong AC Power Cord Plug End into standard 3 Prong AC Receptacle rated for NEMA 5-15 3 Prong AC Plug.

D.Verify "System Status" LED is "On" with Green illumination.

E.Connect NXG-Vision to ONT (Optical Network Terminal).

F.Ensure "System Status" LED is the only illuminated LED on NXG-Vision. If any additional LEDs are illuminated recheck NXG-Vision Battery Pack to make sure it is fully seated and ensure that all wiring from NXG-Vision to ONT is installed correctly as listed by ONT specific instructions.

BATTERY REPLACEMENT

As long as AC line power is available, NXG-Vision can resume operation while battery is replaced.

PROCEDURE:

Remove the NXG-Vision Battery Pack by sliding off in opposite direction of installation (FIGURE 3) and follow "Installation Step A." above for installing new NXG-Vision Battery Pack.

NOTE: Please follow all State, Federal, and International Regulations when disposing or recycling Li Ion Battery Pack.

WARNINGS - Li Ion Battery Pack
DO NOT DISASSEMBLE BATTERY PACK
DO NOT DISPOSE OF IN FIRE
CHARGE ONLY WITH SPECIFIED CHARGER
DO NOT STORE IN TEMPERATURE OVER 65C

FCC NOTICE

This equipment has been tested and found to comply with the limit for a Class B digital device, pursuant to part 15 of the FCC Rules. These limits are designed to provide protection against harmful interference in a residential installation. This equipment generates, uses and can radiate radio frequency energy and, if not installed and used in accordance with these instructions, may cause harmful interference to radio communications. However, there is no guarantee that interference will not occur in a particular installation. If this equipment does cause harmful interference to radio or television reception, which can be determined by tuning the equipment off and on, the user is encouraged to try to correct the interference by one or more of the following measures: (1) Reorient or relocate the receiving antenna. (2) Increase the separation between the equipment and receiver. (3) Connect the equipment into an outlet on a circuit different from that to which the receiver is connected. (4) Consult the dealer or an experienced radio/TV technician for help.

CAUTION: Any changes or modifications could void the authority granted by the FCC to operate this equipment.

NOTE: PowerTec Solutions International reserves the right to change or correct the contents of this document and does not assume any responsibility for ommissions or errors.

INPUT Input Voltage Range 100Vac-240Vac Frequency Range 50/60Hz Input Power Cord NEMA 5-15 / 3- Prong Power Cord Intput Ground Reference Earth Grounded OUTPUT-ON AC 2000000000000000000000000000000000000	TECHNIC	TECHNICAL SPECIFICATION				
Frequency Range50/60HzInput Power CordNEMA 5-15 /3-Prong Power CordIntput Ground ReferenceEarth GroundedOUTPUT-ON ACIntput VoltageOutput Voltage12Vdc (Nominal)Continuous Power Capacity3A (36WATT)OUTPUT-ON BATTERYIntput VoltageOutput Voltage12Vdc (Nominal)Continuous Power Capacity3A (36WATT)BATTERYIntput Power CapacityBattery TypeLithium Ion Battery PackDesign Life10-15YearsBattery Capacity14. 8V/5200mAhTypical Recharge Time<12 hrsReplaceable PackYesSURGE PROTECTION AND FILTERINGYesLightning/Surge ProtectionYes(IEC 61000-4-5 2005 LEVEL D)MANAGEMENTInterferenceBattery Auto-ChargeYesRemote Battery AlarmingOptionalLocal Alarming (Audible/Visual)YesAlarm SilenceYesONT ResetYesCold StartYesPHYSICALInterferenceMaximum Dimensions (L×W×D)155mm×89mm×31mmWeight(Ib.)1. 76Ib (with battery pack)ENVIRONMENTOperating TemperatureOperating Temperature-10°C - 49°C (14°F - 120. 2°F) at full powerOperating Humidity0-95% noncondensing within enclosureMax Operating Elevaion10, 000ft(3, 000m)	INPUT					
Input Power CordNEMA 5-15 / 3-Prong Power CordInput Ground ReferenceEarth GroundedOUTPUT-ON ACItaly (Nominal)Continuous Power Capacity3A (36WATT)OUTPUT-ON BATTERYItaly (Nominal)Output Voltage12Vdc (Nominal)Continuous Power Capacity3A (36WATT)BATTERYItaly (Nominal)Battery TypeLithium Ion Battery PackDesign Life10-15YearsBattery Capacity14. 8V/5200mAhTypical Recharge Time<12 hrs	Voltage Range	100Vac-240Vac				
Intput Ground Reference Earth Grounded OUTPUT-ON AC Output Voltage 12Vdc (Nominal) Continuous Power Capacity 3A (36WATT) OUTPUT-ON BATTERY Output Voltage 12Vdc (Nominal) Continuous Power Capacity 3A (36WATT) BATTERY Battery Type Lithium Ion Battery Pack Design Life 10-15Years Battery Capacity 14. 8V/5200mAh Typical Recharge Time <12 hrs Replaceable Pack Yes SURGE PROTECTION AND FILTERING Lightning/Surge Protection Yes (IEC 61000-4-5 2005 LEVEL D) MANAGEMENT Battery Auto-Charge Yes Remote Battery Alarming Optional Local Alarming (Audible/Visual) Yes Alarm Silence Yes Disable Indefinitely Yes Cold Start Yes PHYSICAL Maximum Dimensions (L×W×D) 155mm×89mm×31mm Weight(Ib.) 1. 76Ib (with battery pack) ENVIRONMENT Operating Temperature -10°C - 49°C (14°F - 120. 2°F) at full power Operating Humidity 0-95% noncondensing within enclosure Max Operating Elevaion 10, 000ft(3, 000m)	Frequency Range	50/60Hz				
OUTPUT-ON ACOutput Voltage12Vdc (Nominal)Continuous Power Capacity3A (36WATT)OUTPUT-ON BATTERYOutput Voltage12Vdc (Nominal)Continuous Power Capacity3A (36WATT)BATTERYIthium Ion Battery PackDesign Life10-15YearsBattery Capacity14. 8V/5200mAhTypical Recharge Time<12 hrs	Input Power Cord	NEMA 5-15 /3-Prong Power Cord				
Output Voltage12Vdc (Nominal)Continuous Power Capacity3A (36WATT)OUTPUT-ON BATTERYI2Vdc (Nominal)Output Voltage12Vdc (Nominal)Continuous Power Capacity3A (36WATT)BATTERYIthium Ion Battery PackDesign Life10-15YearsBattery Capacity14. 8V/5200mAhTypical Recharge Time<12 hrs	Intput Ground Reference	Earth Grounded				
Continuous Power Capacity 3A (36WATT) OUTPUT-ON BATTERY I2Vdc (Nominal) Continuous Power Capacity 3A (36WATT) BATTERY Italian (Sewattr) BATTERY Italian (Sewattr) Battery Type Lithium Ion Battery Pack Design Life 10–15Years Battery Capacity 14. 8V/5200mAh Typical Recharge Time <12 hrs	OUTPUT-ON AC					
OUTPUT-ON BATTERYOutput Voltage12Vdc (Nominal)Continuous Power Capacity3A (36WATT)BATTERYIthium Ion Battery PackDesign Life10-15YearsBattery Capacity14. 8V/5200mAhTypical Recharge Time<12 hrs	Output Voltage	12Vdc (Nominal)				
Output Voltage12Vdc (Nominal)Continuous Power Capacity3A (36WATT)BATTERYBattery TypeLithium Ion Battery PackDesign Life10–15YearsBattery Capacity14. 8V/5200mAhTypical Recharge Time<12 hrs	Continuous Power Capacity	3A (36WATT)				
Continuous Power Capacity3A (36WATT)BATTERYIthium Ion Battery PackBattery TypeLithium Ion Battery PackDesign Life10-15YearsBattery Capacity14. 8V/5200mAhTypical Recharge Time<12 hrs	OUTPUT-ON BATTERY					
BATTERYBattery TypeDesign Life10-15YearsBattery Capacity14. 8V/5200mAhTypical Recharge Time<12 hrs	Output Voltage	12Vdc (Nominal)				
Battery TypeLithium Ion Battery PackBattery Type10-15YearsBattery Capacity14. 8V/5200mAhTypical Recharge Time<12 hrs	Continuous Power Capacity	3A (36WATT)				
Design Life10-15YearsBattery Capacity14.8V/5200mAhTypical Recharge Time<12 hrs	BATTERY					
Battery Capacity 14. 8V/5200mAh Typical Recharge Time <12 hrs	Battery Type	Lithium Ion Battery Pack				
Typical Recharge Time <12 hrs	Design Life	10-15Years				
Replaceable Pack Yes SURGE PROTECTION AND FILTERING FILTERING Lightning/Surge Protection Yes(IEC 61000-4-5 2005 LEVEL D) MANAGEMENT Battery Auto-Charge Battery Auto-Charge Yes Remote Battery Alarming Optional Local Alarming(Audible/Visual) Yes Alarm Silence 24 24 Hour Silence Yes ONT Reset Yes Cold Start Yes PHYSICAL 155mm×89mm×31mm Weight(Ib.) 1. 76Ib (with battery pack) ENVIRONMENT -10°C - 49°C(14°F - 120. 2°F) at full power Operating Temperature -10°C 0.95% noncondensing within enclosure Max Operating Elevaion 10, 000ft(3, 000m)	Battery Capacity	14. 8V/5200mAh				
SURGE PROTECTION AND FILTERINGYes (IEC 61000-4-5 2005 LEVEL D)Lightning/Surge ProtectionYes (IEC 61000-4-5 2005 LEVEL D)MANAGEMENTBattery Auto-ChargeYesRemote Battery AlarmingOptionalLocal Alarming (Audible/Visual)YesAlarm Silence24 Hour Silence24 Hour SilenceYesDisable IndefinitelyYesONT ResetYesCold StartYesPHYSICAL155mm×89mm×31mmWeight(Ib.)1. 76Ib (with battery pack)ENVIRONMENT-10°C - 49°C (14°F - 120. 2°F) at full powerOperating Temperature-10°C 000m)	Typical Recharge Time	<12 hrs				
FILTERING Lightning/Surge Protection Yes (IEC 61000-4-5 2005 LEVEL D) MANAGEMENT Battery Auto-Charge Battery Auto-Charge Yes Remote Battery Alarming Optional Local Alarming (Audible/Visual) Yes Alarm Silence 24 24 Hour Silence Yes Disable Indefinitely Yes ONT Reset Yes Cold Start Yes PHYSICAL 155mm×89mm×31mm Weight(Ib.) 1. 76Ib (with battery pack) ENVIRONMENT -10°C - 49°C (14°F - 120. 2°F) at full power Operating Temperature -10°C - 49°C (14°F - 120. 2°F) at full power Operating Humidity 0-95% noncondensing within enclosure Max Operating Elevaion 10, 000ft(3, 000m)	Replaceable Pack	Yes				
MANAGEMENT Pres Battery Auto-Charge Yes Remote Battery Alarming Optional Local Alarming (Audible/Visual) Yes Alarm Silence 24 24 Hour Silence Yes Disable Indefinitely Yes ONT Reset Yes Cold Start Yes PHYSICAL 155mm×89mm×31mm Weight(Ib.) 1. 76Ib (with battery pack) ENVIRONMENT -10°C - 49°C (14°F - 120. 2°F) at full power Operating Temperature -10°C - 49°C (14°F - 120. 2°F) at full power Operating Humidity 0-95% noncondensing within enclosure Max Operating Elevaion 10, 000ft(3, 000m)						
Battery Auto-Charge Yes Remote Battery Alarming Optional Local Alarming (Audible/Visual) Yes Alarm Silence 24 24 Hour Silence Yes Disable Indefinitely Yes ONT Reset Yes Cold Start Yes PHYSICAL 155mm×89mm×31mm Weight(Ib.) 1. 76Ib (with battery pack) ENVIRONMENT -10°C - 49°C (14°F - 120. 2°F) at full power Operating Temperature -10°C - 49°C (14°F - 120. 2°F) at full power Operating Humidity 0-95% noncondensing within enclosure Max Operating Elevaion 10, 000ft(3, 000m)	Lightning/Surge Protection	Yes(IEC 61000-4-5 2005 LEVEL D)				
Remote Battery Alarming Optional Local Alarming (Audible/Visual) Yes Alarm Silence 24 Hour Silence 24 Hour Silence Yes Disable Indefinitely Yes ONT Reset Yes Cold Start Yes PHYSICAL Maximum Dimensions (L×W×D) Maximum Dimensions (L×W×D) 155mm×89mm×31mm Weight(lb.) 1. 76lb (with battery pack) ENVIRONMENT Operating Temperature Operating Humidity 0-95% noncondensing within enclosure Max Operating Elevaion 10, 000ft(3, 000m)	MANAGEMENT					
Local Alarming (Audible/Visual) Yes Alarm Silence 24 24 Hour Silence Yes Disable Indefinitely Yes ONT Reset Yes Cold Start Yes PHYSICAL Maximum Dimensions (L×W×D) Maximum Dimensions (L×W×D) 155mm×89mm×31mm Weight (Ib.) 1. 76Ib (with battery pack) ENVIRONMENT Operating Temperature Operating Humidity 0-95% noncondensing within enclosure Max Operating Elevaion 10, 000ft(3, 000m)	Battery Auto-Charge	Yes				
Alarm Silence 24 24 Hour Silence Yes Disable Indefinitely Yes ONT Reset Yes Cold Start Yes PHYSICAL Maximum Dimensions (L×W×D) Maximum Dimensions (L×W×D) 155mm×89mm×31mm Weight(lb.) 1.76lb (with battery pack) ENVIRONMENT -10°C - 49°C (14°F - 120.2°F) at full power Operating Temperature -10°C - 49°C (14°F - 120.2°F) at full power Operating Humidity 0-95% noncondensing within enclosure Max Operating Elevaion 10, 000ft(3, 000m)	Remote Battery Alarming	Optional				
24 Hour Silence Yes Disable Indefinitely Yes ONT Reset Yes Cold Start Yes PHYSICAL Maximum Dimensions (L×W×D) Maximum Dimensions (L×W×D) 155mm×89mm×31mm Weight(lb.) 1.76lb (with battery pack) ENVIRONMENT -10°C - 49°C (14°F - 120.2°F) at full power Operating Temperature -10°C - 49°C (14°F - 120.2°F) at full power Operating Humidity 0-95% noncondensing within enclosure Max Operating Elevaion 10, 000ft(3, 000m)	Local Alarming(Audible/Visual)	Yes				
Disable Indefinitely Yes ONT Reset Yes Cold Start Yes PHYSICAL Maximum Dimensions (L×W×D) Maximum Dimensions (L×W×D) 155mm×89mm×31mm Weight(Ib.) 1.76Ib (with battery pack) ENVIRONMENT Operating Temperature Operating Temperature -10°C - 49°C (14°F - 120.2°F) at full power Operating Humidity 0-95% noncondensing within enclosure Max Operating Elevaion 10, 000ft(3, 000m)	Alarm Silence					
ONT Reset Yes Cold Start Yes PHYSICAL Maximum Dimensions (L×W×D) Maximum Dimensions (L×W×D) 155mm×89mm×31mm Weight(Ib.) 1.76Ib (with battery pack) ENVIRONMENT Operating Temperature Operating Temperature -10°C - 49°C (14°F - 120. 2°F) at full power Operating Humidity 0-95% noncondensing within enclosure Max Operating Elevaion 10, 000ft(3, 000m)	24 Hour Silence	Yes				
Cold Start Yes PHYSICAL Maximum Dimensions (L×W×D) Maximum Dimensions (L×W×D) 155mm×89mm×31mm Weight(lb.) 1.76lb (with battery pack) ENVIRONMENT Operating Temperature Operating Humidity 0-95% noncondensing within enclosure Max Operating Elevaion 10, 000ft(3, 000m)	Disable Indefinitely	Yes				
PHYSICAL Maximum Dimensions (L×W×D) 155mm×89mm×31mm Weight(lb.) 1. 76lb (with battery pack) ENVIRONMENT 0 Operating Temperature -10°C - 49°C (14°F - 120. 2°F) at full power Operating Humidity 0-95% noncondensing within enclosure Max Operating Elevaion 10, 000ft(3, 000m)	ONT Reset	Yes				
Maximum Dimensions (L×W×D) 155mm×89mm×31mm Weight (Ib.) 1. 76Ib (with battery pack) ENVIRONMENT 0 Operating Temperature -10°C - 49°C (14°F - 120. 2°F) at full power Operating Humidity 0-95% noncondensing within enclosure Max Operating Elevaion 10, 000ft (3, 000m)	Cold Start	Yes				
Weight (lb.) 1. 76lb (with battery pack) ENVIRONMENT Operating Temperature -10°C - 49°C (14°F - 120. 2°F) at full power Operating Humidity 0-95% noncondensing within enclosure Max Operating Elevaion 10, 000ft (3, 000m)	PHYSICAL					
ENVIRONMENT Operating Temperature -10°C - 49°C (14°F - 120. 2°F) at full power Operating Humidity 0-95% noncondensing within enclosure Max Operating Elevaion 10, 000ft(3, 000m)	Maximum Dimensions (L×W×D)	155mm×89mm×31mm				
Operating Temperature -10°C - 49°C(14°F - 120. 2°F) at full power Operating Humidity 0-95% noncondensing within enclosure Max Operating Elevaion 10, 000ft(3, 000m)	Weight(Ib.)	1. 76lb (with battery pack)				
Operating Humidity 0-95% noncondensing within enclosure Max Operating Elevaion 10, 000ft (3, 000m)	ENVIRONMENT					
Max Operating Elevaion 10, 000ft (3, 000m)	Operating Temperature	-10°C - 49°C(14°F - 120.2°F) at full power				
	Operating Humidity	0-95% noncondensing within enclosure				
Storage Temperature -30°C - 65°C (-22°F -149°F)	Max Operating Elevaion	10, 000ft(3,000m)				
	Storage Temperature	-30℃ - 65℃(-22°F -149°F)				



PowerTec Solutions International

Corporate Headquarters 1290 Harbor Court Hollywood, FL 33019 P: 615-879-3326 E: info@powertecsolutions.net Website: www.powertecsolutions.net